PennState

DAM IT! THE SEXUAL HEALTH PRACTICES OF SELF-IDENTIFIED LESBIAN, BISEXUAL, AND STRAIGHT WOMEN

Katheryn E. Morrison¹, Flora Oswald², & Cory L. Pedersen³

University of British Columbia¹, Penn State University², Kwantlen Polytechnic University³





THE CURRENT STUDY PARTICIPANTS **RESEARCH BACKGROUND** Societal discourse often fails to acknowledge sexual 73 N = 324 females (Age 16-61 [M = 25.66; SD = 7.76]) Purpose of study was primarily to explore the sexual behaviors of nonexperiences of non-heterosexual women, potentially heterosexual women. We focused on two research questions: impacting their attitudes and sexual behaviors **102 = Bisexual 186 = Heterosexual** 36 = Lesbian 1. What sexual behaviors and protection use methods are reported by Knowledge of the sexual health behaviors of non-No significant differences in sexual orientation groups heterosexual women are inconsistent or lacking all by age, education level, relationship status, STI lesbian, bisexual, and straight women with both male and female diagnosis, and total lifetime sexual partners together sexual partners? Methodological flaws in existing research (narrow Bisexual participants (47%) were significantly more likely 2. What reasons do participants provide for not using protection to indicate consensually non-monogamous relationship $U \psi \psi$ definitions of protection & considering a small range of

RESULTS

methods consistently?

100

80

72

28

0

50

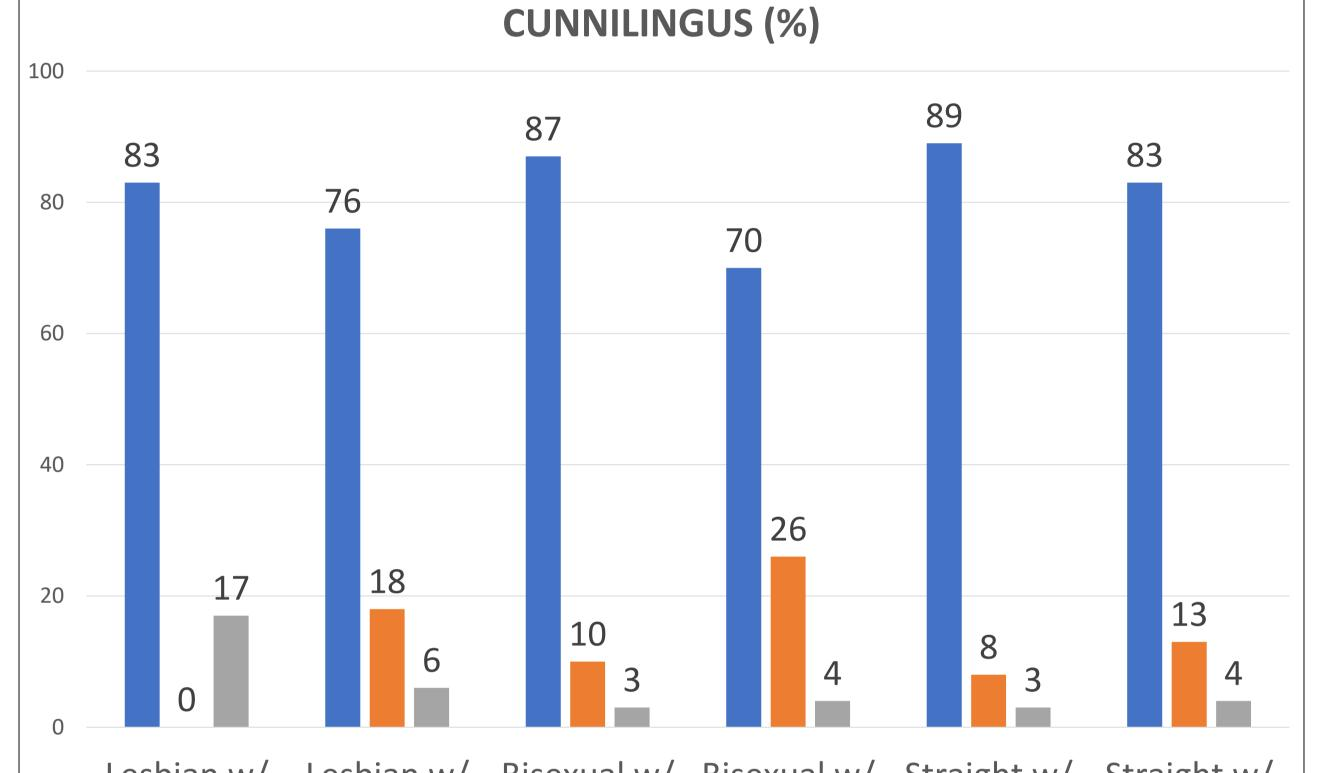
42

1. SEXUAL ACTS x SEXUAL ORIENTATION

% OF PROTECTION USE x SEXUAL ACT x SEXUAL ORIENTATION

3. PERCEPTION OF RISK

	Sexual	Acts w/ \	Nomen	Sexua	al Acts w/	/ Men
	Lesbian	Bisexual	Straight	Lesbian	Bisexual	Straight
Deep Tongue Kissing	94%	70%	19%	50%	88%	88%
Manual/Oral Breast Stimulation	94%	68%	14%	38%	85%	87%
Mutual Masturbation	81%	46%	10%	8%	72%	70%
Cunnilingus	92%	56%	12%	33%	81%	77%
Fellatio	NA	NA	NA	50%	85%	76%
Genital to Genital w/o Penetration	61%	33%	6%	28%	78%	77%
Petting Female's External Genitalia	94%	60%	12%	44%	88%	86%
Petting Male's Genitals	NA	NA	NA	50%	87%	84%
Penetrative Vaginal Fingering	86%	55%	13%	39%	86%	84%
Used Sex Toy on External Genitals	72%	39%	5%	8%	57%	43%
Penetrative Vaginal Sex w/ Sex Toy	67%	31%	4%	6%	45%	33%
Shared Sex Toy w/ Partner	50%	27%	3%	3%	24%	11%
Penetrative Anal Sex w/ Sex Toy	31%	14%	1%	8%	33%	16%
Rimming	33%	11%	1%	8%	34%	23%
Digital Penetrative Anal Sex	39%	20%	3%	11%	43%	30%
Penetrative Penis/Vaginal Sex	NA	NA	NA	50%	83%	81%
Penetrative Penis/Anal Sex	NA	NA	NA	20%	50%	33%
Pegging Male Partner	NA	NA	NA	8%	18%	5%

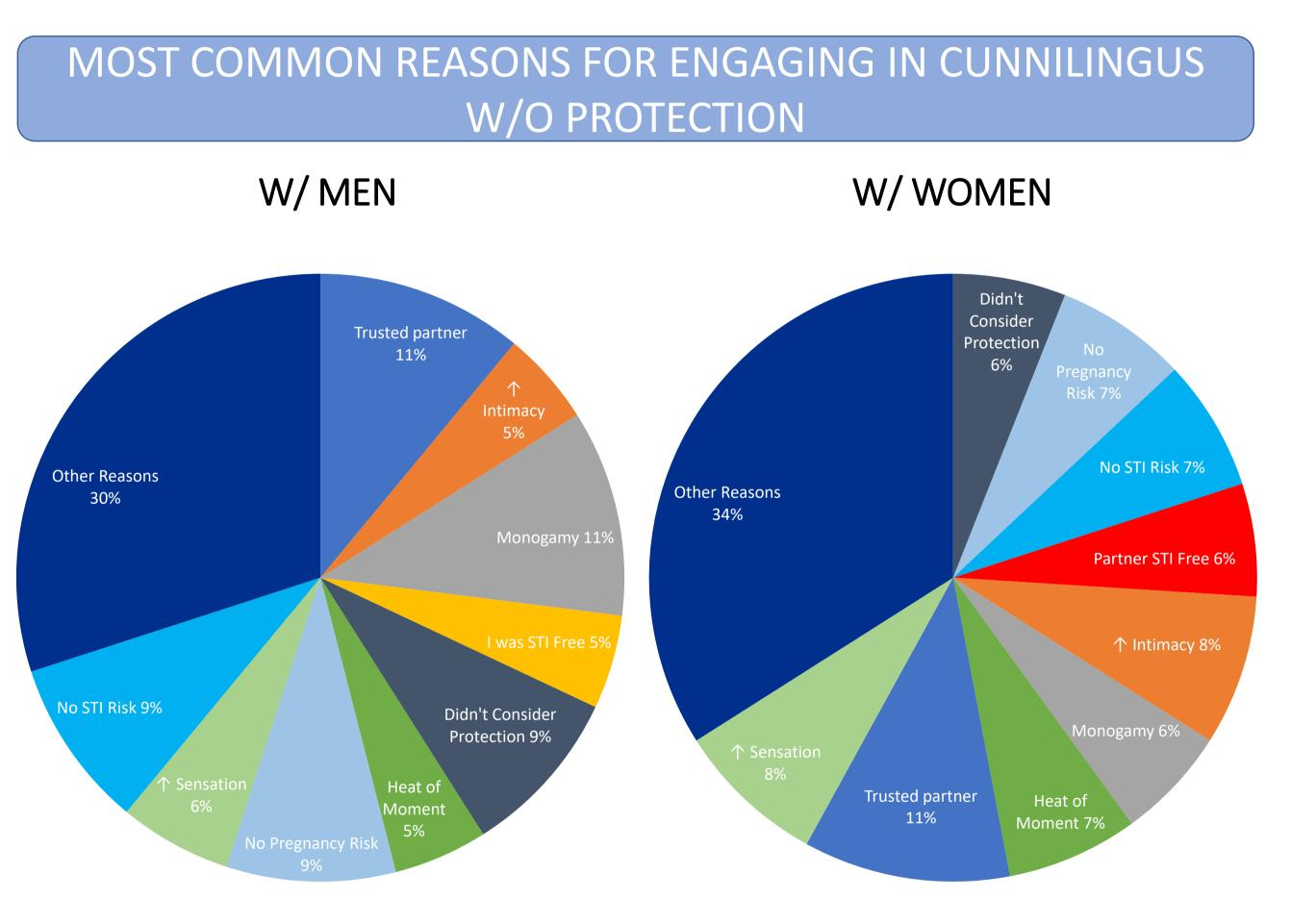




PENETRATIVE VAGINAL SEX (%)

56

37



2. PROTECTION USE

MOST COMMON FORMS OF PROTECTION X SEXUAL ACT

Men Women Men Women Men Women Never (0%) Sometimes (50%) All the time (100%)

59

19 22

57

12

31

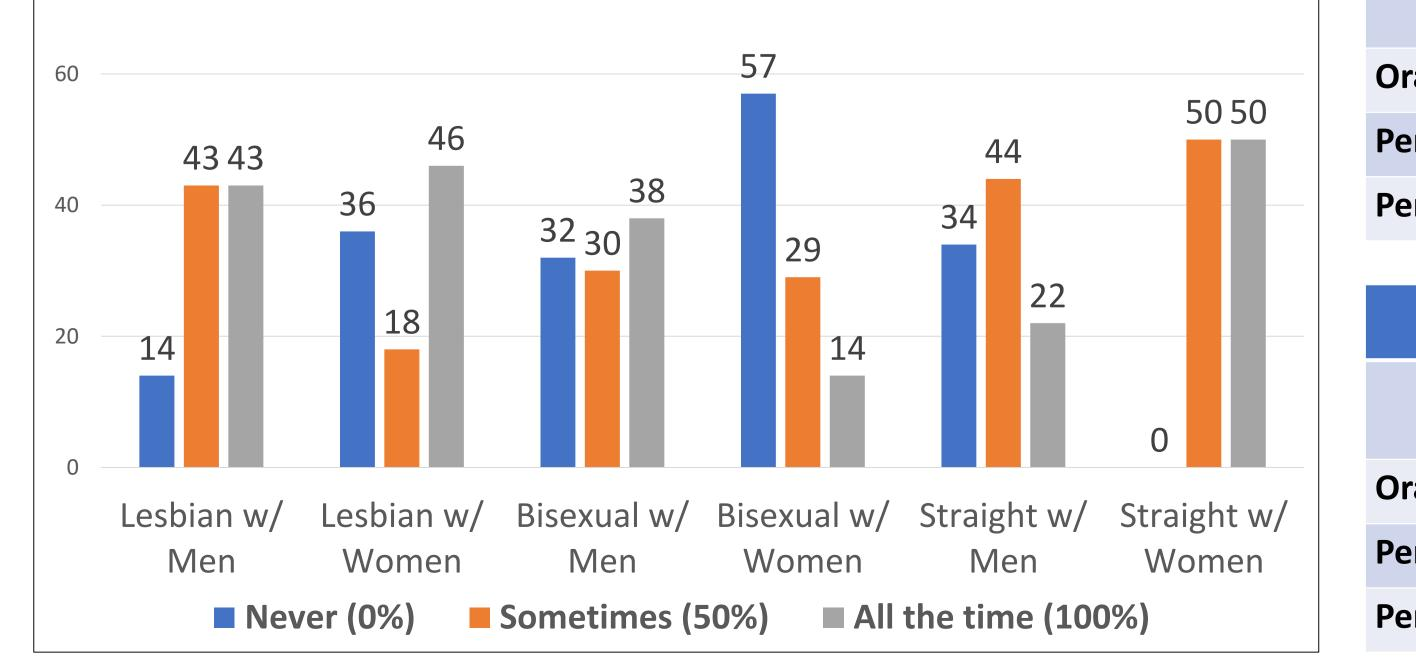
MOST COMMON REASONS FOR ENGAGING IN PENETRATIVE VAGINAL SEX W/O PROTECTION W/ MEN W/ WOMEN Trusted Partner 13% 50 Trusted Partne 10% Other Reasons 22% 37 **Other Reasons** Monogamy 2 Partner refuse 31% 5% Didn't Consider 1 Intimacy 99 Protection 6% No STI Risk 10 13 Heat of Mon Partner STI ree 5% Partner STI Free Intimacy 7% 9%

Monogamy 11%

Bisexual w/ Bisexual w/ Straight w/ Straight w/ Lesbian w/ Lesbian w/ Women Men Women Men Women Men Never (0%) Sometimes (50%) All the time (100%)

PENETRATIVE ANAL SEX (%)

CUNNILINGUS)	PENETRATIVE VAGINAL SEX	PENETRATIVE ANAL SEX			
MALE SEXUAL PARTNER					
Monogamy (13%)	Use condom (15%)	Use condom (21%)			
Pee before/after sex (11%)	Birth control (11%)	Use lubricant (13%)			
Birth control (10%)	Monogamy (11%)	Monogamy (10%)			
Shower/wash hands (9%)	Pee before/after sex (10%)	Shower/wash hands (10%)			
Ask partner about STI status (8%)	"Pulling out" (8%)	Birth control (9%)			
FEMALE SEXUAL PARTNER					
Ask partner about STI status (12%)	Use condom (14%)	Use condom (16%)			
Brush teeth (10%)	Use lubricant (13%)	Use lubricant (16%)			
Avoid cuts/scratches (9%)	Wash sex toys (12%)	Shower/wash hands (13%)			
Shower/wash hands (9%)	Shower/wash hands (11%)	Wash sex toys (11%)			
Use dental dam (8%)	Avoid cuts/scratches (9%)	Do not share sex toys (8%)			



PERCEPTION OF STI RISK W/O PROTECTION x SEXUAL ACT

MALE SEXUAL PARTNER

	NOT AT ALL RISKY	A LITTLE RISKY	VERY RISKY
Oral Sex	9%	36%	55%
Penetrative Vaginal Sex	1%	5%	94%
Penetrative Anal Sex	1%	6%	93%

FEMALE SEXUAL PARTNER					
	NOT AT ALL RISKY	A LITTLE RISKY	VERY RISKY		
ral Sex	2%	31%	67%		
enetrative Vaginal Sex	23%	31%	46%		
enetrative Anal Sex	7%	22%	71%		